



DLF QEC INNOVATIVE SCHOOL RIDGE VALLEY DLF PHASE – IV, GURUGRAM, HARYANA

RVS/CIR/031(D)/2023-24

22nd MAY 2023

SUMMER BREAK ENRICHMENT WORK

Dear Parent,

With summer holidays around the corner, our hearts swell up with a spectrum of emotions. To maintain educational continuum and to keep in view the rejuvenation you need, an enriching homework for the holidays has been designed to keep them constructively busy.

The students' work will be exhibited during **MERAKI** – an **Exhibition of Scholastic and Co-scholastic subjects**, in the month of July. The project work assigned to the students have been planned to unleash the hidden talents of students and provide them an enjoyable learning experience, we would appreciate if your child completes all tasks and submits the holiday homework on the stipulated date. It is mandatory for all students to complete **a minimum of three tasks** enlisted in the summer break homework, that has already been shared through the ERP.

We wish you and your family a happy bonding time during the vacation.

The school will reopen after the summer break on Monday, 3rd July 2023.

Warm Regards

Ms. Nidhi Tewari Principal





DLF QEC INNOVATIVE SCHOOL RIDGE VALLEY, GURUGRAM SUMMER BREAK ENRICHMENT WORK ACADEMIC YEAR: 2023-24

CLASS: X

Summer vacation is a welcome break. Break from fixed schedules, rules, and regulations of the school... It is the time when students can relax and enjoy their free time. It is a time to catch up on rest. spend time with friends and family and explore new hobbies and interests. Freedom brings more responsibility, so keeping this in mind; we have planned most of the activities to keep them engaged and bring about a positive change in the society. The holiday homework has been designed to keep up the excitement and make the vacation memorable. It is based on the topics given in CBSE curriculum and students are expected to research, prepare the project reports and present their work in a creative manner. You may do the holiday homework of any three subjects of your choice.

Please find below the rubrics of evaluation:

- creativity and originality
- neatness and work presentation
- timely submission
- adherence to the guidelines given by the teacher.

Kindly help and guide your child in completing the work and exploring his/ her creative self. Submit the given homework in a folder with clearly mentioned name, class and section.

Happy Holidays!



Holidays Homework



School is over, oh! What fun!

Dear Students,

Holiday is the time that we all eagerly wait for. We all make plans to enjoy, to relax and to empower ourselves during these gala days.

This summer vacation, the Holiday Homework is designed keeping the following motto in mind-

"Enjoy, Learn and Evolve"

It is an attempt to channelize your creative energy. Doing it in the right spirit with enthusiasm will make it a great learning experience. Make sure that your work is neat, presentable, original and conforms to the assessment criteria specified subject wise.

Wishing you all a warm, positive and an engaging summer break!





EXPLORE MANIPUR



You are the creative director for Manipur Tourism Board and have been invited to put up a stall at the India Tourism Expo at Pragati Maidan.

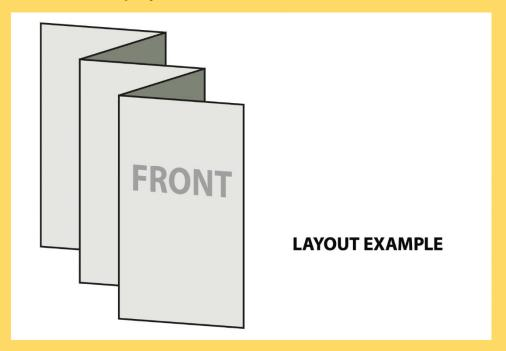
Design an **accordion fold brochure** highlighting the tourist attractions, scenic beauty, places of interest, hotels and places to stay to be distributed to attendees at the expo.

Your brochure can have the following:

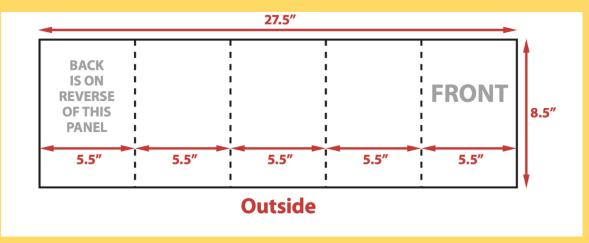
- Location
- Major Cities of Interest
- Weather/Climate
- Top Sightseeing
- Places of Religious Interest
- Hotels/Places to Stay
- Nearby Attractions/Day Trips

Use creative materials/pictures/catchy headlines to make your brochure visually appealing

Format for the project:



Suggested Size:





Painting- Make a Painting with the help of Research work on Haryana folk Art and Composition Painting, – Simple composition in water/poster/pastel colors at list 2 Painting. As Per the Painting write a small write-up minimum of 500 words.

On the given Topic sketching from life and nature. It may also be in abstract/semiabstract/folk art forms.

Theory

Fundamentals of Visual Arts-

The Elements of Art -

Point, Line, Shape and Form, Colour, Texture, and Space)

The Principals of Art-

Balance, Emphasis/Dominance, Rhythm/ Movement, Proportion, Variety, Harmony/Unity

Understanding and Appropriate Use of Tools-

Pencils, Charcoal, Erasers, Pencil Sharpeners, Brushes for Painting, Palettes, Paper, Masking Tape and Masking Fluid, Drawing



- Practical file work
- Write Tilwada Taal and Rupak Taal with ekgun, dugun,tigun and chaugun in the practical file
- Write Raag Khamaj and Vrindavani Notation with Bandish in the file.

PFA the following links.

https://youtu.be/jRvZc5y6xvg https://youtu.be/NVm5_r9WeTU

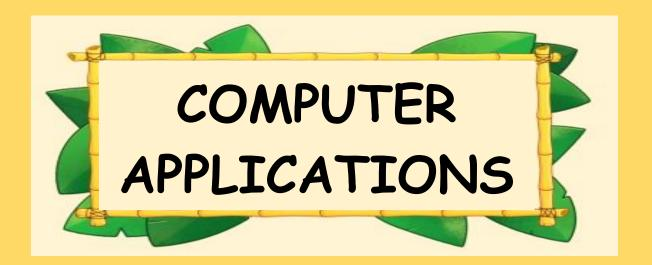


- 1. Visit any local grocery store or a super market and collect information about the food products available there. Record the information given on the labels of any ten food products you have observed.
- 2.Draw the standard mark or paste the picture of three standard marks you have seen on the products available in the market.
- 3. Paste any five labels/ packet/ wrappers in your file.

Give number to each label and fill the information given on the label in the table you have made as follows:(you may add on all the information you can see on the label)

Information	Label 1	Label 2	Label 3	Label 4	Label 5
Name of the product					
Manufacture d by					
Standard mark					

4. Prepare a slogan/poster to create awareness on consumer education



1. Write the html code to generate the following output



Design a webpage with the following specifications.

- 1. Background colour of webpage should be pink.
- 2. Heading should be in the center and red in colour.
- 3. There should be an ordered list and unordered list in the webpage.
- 4. There should be an image at the top of the web page in the center.
- 5. There should be a hyperlink having information about list of football clubs in Greater Manchester.

OR

2. Write the html code to write your experiences in points in Ridge Valley School. (You can use any tag accordingly)

Instructions:

- 1.Create project report using MS Word.
- 2.HTML code should be copied from notepad to Word file.
- 3. Screenshot of Output should be copied in Word file.